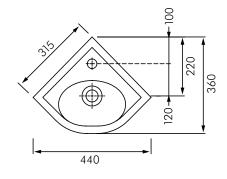
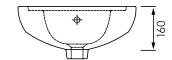
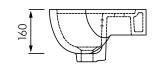
RA-CO2111CR COMPACT CORNER WALL HUNG BASIN











DESCRIPTION

The Compact basin range have slender dimensions and are perfectly suited to smaller bathrooms. The Compact Corner basin is ideal for small bathrooms to maximise the floor area.

Compact is available in semi recessed basin, wall hung 450 basin, wall hung 500 basin, integrated trap basin, slim basin and corner basin (as shown) formats.

Colour: Alpine white only.

Tap holes: 1 tap hole.

Waste outlet: For 32mm overflow waste (not included). Refer separate literature for waste and trap options.

Basin size: 360x315mm. **Overflow**: With overflow only.

Fixing: RA-OC37-TBKT wall fixing kit included.

Dimensions: All dimensions in mm. Tolerance $\pm 5\%$ for

below 200mm and $\pm 3\%$ above 200mm.

MODELS

RA-CO2111CR - RAK Compact Corner wall hung basin with overflow, 1 tap hole.



Auckland (Head Office)

20 Carr Rd, Three Kings Auckland 1042 09 624 1115 sales@macdonaldindustries.co.nz www.macdonaldindustries.co.nz

Christchurch

32B Hayton Road Wigram, Christchurch 8042 03 348 2356 christchurch@macdonaldindustries.co.nz Wellington

04 569 8033